Autobahn Series ATB0 Roadway Lighting

ATB0 20BLEDE70 MVOLT R2 BK IL P7 SH RFD223680 (BLACK LABEL E)

PRODUCT OVERVIEW

FRIENDLY

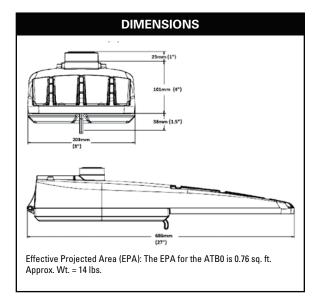
Consistent with LEED[®] goals

& Green Globes™criteria for light pollution reduction



Applications:

Roadways Off ramps Residential streets Parking lots



Features:

OPTICAL

Same Light: Performance is comparable to 70-200W HPS roadway luminaires.

White Light: Correlated color temperature - 4000K, 70 CRI minimum, 3000K, 70 CRI minimum or optional 5000K, 70 CRI minimum.

Unique IP66 rated LED light engines provided 0% uplight and restrict backlight to within sidewalk depth, providing optimal application coverage and optimal pole spacing. Available in Type II, III, IV, and V roadway distributions.

ELECTRICAL

Expected Life: LED light engines are rated >100,000 hours at 25°C, L70. Electronic driver has an expected life of 100,000 hours at a 25°C ambient.

Lower Energy: Saves an expected of 40-60% over comparable HID luminaires.

Robust Surge Protection: Three different surge protection options provide a minimum of IEEE/ANSI C62.41 Category C (10kV/5kA) protection. 20kV/10kA protection is also available.

MECHANICAL

Includes standard AEL lineman-friendly features such as tool-less entry, 3 station terminal block and quick disconnects. Bubble level located inside the electrical compartment for easily leveling at installation.

Rugged die-cast aluminum housing and door are polyester powder-coated for durability and corrosion resistance. Rigorous five-stage pre-treating and painting process yields a finish that achieves a scribe creepage rating of 8 (per ASTM D1654) after over 1000 hours exposure to salt fog chamber (operated per ASTM B117). Optional Enhanced Corrosion Resistant finish (CR) increases the salt spray exposure over 5000 hours.

Mast arm mount is adjustable for arms from 1-1/4" to 2" (1-5/8" to 2-3/8" O.D.) diameter. Provides a 3G vibration rating per ANSI C136.31

Wildlife shield is cast into the housing (not a separate piece).

CONTROLS

NEMA 3 pin photocontrol receptacle is standard, with the Acuity designed ANSI standard 5 pin and 7 pin receptacles optionally available.

Premium solid state locking style photocontrol - PCSS (10 year rated life) Extreme long life solid state locking style photocontrol - PCLL (20 year rated life).

Multi-level dimming available to provide scheduled dimming as specified by the customer.

Optional onboard Adjustable Output module allows the light output and input wattage to be modified to meet site specific requirements, and also can allow a single fixture to be flexibly applied in many different applications.

STANDARDS

DesignLights Consortium® (DLC) qualified product. Not all versions of this product may be DLC qualified. Please check the DLC Qualified Products List at www.designlights.org/QPL to confirm which versions are qualified.

Rated for -40°C to 40°C ambient

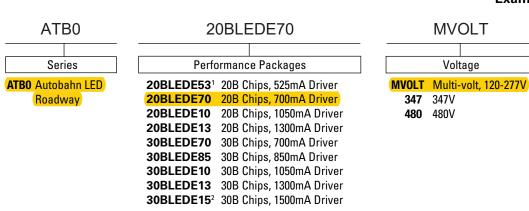
CSA Certified to U.S. and Canadian standards

Complies with ANSI: C136.2, C136.10, C136.14, C136.31, C136.15, C136.37

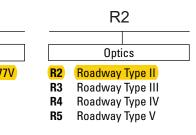


Voltage

ORDERING INFORMATION



Example: ATB0 30LEDE10 MV0LT R2



BK - IL - P7 - SH - RFD223680 "E" LABEL - RFWD # 7820 10 YEAR WARRANTY

		Opti	ons	
Color Temperature (CCT) (Blank) 4000K CCT, 70 CRI Min. 3K 3000K CCT, 70 CRI Min. 5K 5000K CCT, 70 CRI Min. 5K 5000K CCT, 70 CRI Min. Paint (Blank) (Blank) Gray (Standard) BZ Bronze DDB Dark Bronze GI Graphite WH White	Controls (Blank) 3 Pin NEMA Photocontrol Receptacle (Standard) P5 ³ 5 Pin Photocontrol Receptacle (Dimmable Driver Included) P7 ³ 7 Pin Photocontrol Receptacle (Dimmable Driver Included) NR No Photocontrol Receptacle A0 ⁴ Field Adjustable Output DM 0V-10V Dimmable Driver (Controls by others)	 Notes 1 20BLEDE53 not compatible with the following options: P5, P7, A0, DM, ML. 2 Not available in 347 or 480V. 3 Not available with DM, ML or NR. 4 Not available with DM or ML options. 5 Not available with A0, DM, P5 or P7 options. 6 Dimming Schedule and light level information required from the customer in order to configure product. Contact 		
Surge ProtectionBlankStandard 10kV/5kA SPD2020kV/10KA SPDMP2MOV PackIL2SPD with Indicator Light	ML ^{5,6} PCSS ² PCLL SH	 Multi-Level Dimming Solid State Lighting Photocontrol (120-277V) Solid State Long Life Photocontrol 	Infrastructure Technical Support to proceed.	
<u>Terminal Block</u> (Blank) Terminal Block (Standard) T2 Wired to L1 & L2 Positions	<u>Packagir</u> (Blank) JP		<mark>t (Standard)</mark> 42/Pallet)	
<u>Misc.</u> BL External Bubble Level CR Enhanced Corrosion Resistant Finish				

American Electric Lighting[®] AEL Headquarters, 3825 Columbus Road, Granville, OH 43023 www.americanelectriclighting.com © 2014-2016 Acuity Brands Lighting, Inc. All Rights Reserved. 08/01/16

HS House-Side Shield NL Nema Label XL Not CSA Certified

Please contact your sales representative for the latest product information.

Autobahn Series ATB0 Roadway Lighting

PERFORMANCE PACKAGE

Performance Di Package	Drive Current	Input Watts	Optic	4000K	LLD @ 25°C		
	(mA)			Delivered Lumens	Efficacy (LPW)	50k Hours	100k Hours
20B	525	39	R2	4623	119	0.98	0.96
	700	48		5571	116	0.98	0.96
	1000	72		7760	108	0.96	0.92
	1300	88		8990	102	0.95	0.89
	525	39	R3	4635	119	0.98	0.96
	700	48		5598	117	0.98	0.96
	1000	72		7829	109	0.96	0.92
	1300	88		9099	103	0.95	0.89
	525	39	D4	4542	116	0.98	0.96
	700	48		5487	114	0.98	0.96
	1000	72	- R4	7653	106	0.96	0.92
	1300	88	1	8870	101	0.95	0.89
	525	39		4945	127	0.98	0.96
F	700	48		5976	125	0.98	0.96
	1000	72	R5	8391	117	0.96	0.92
	1300	88		9759	111	0.95	0.89
	700	70		8536	122	0.98	0.96
	850	86	R2	9891	115	0.96	0.92
	1000	104		11806	114	0.96	0.92
	1300	129		13754	107	0.95	0.89
	1500	150		15057	100	0.95	0.89
	700	70	R3	8413	120	0.98	0.96
	850	86		9774	114	0.96	0.92
-	1000	104		11639	112	0.96	0.92
	1300	129		13502	105	0.95	0.89
30B	1500	150		15085	101	0.95	``
300	700	70	R4	8209	117	0.98	0.96
	850	86		9635	112	0.96	0.92
	1000	104		11392	110	0.96	0.92
	1300	129		13215	102	0.95	0.89
	1500	150		14755	98	0.95	0.89
	700	70	R5	8576	123	0.98	0.96
	850	86		9968	116	0.96	0.92
	1000	104		11847	114	0.96	0.92
	1300	129		13766	107	0.95	0.89
	1500	150		15172	101	0.95	0.89

Note: Information shown above is based on 4000K nominal system data. Individual fixture performance may vary. Specifications subject to change without notice.

ATB0	15°C	20°C	25°C	30°C	35°C	40°C
LLD Multiplier	1.02	1.01	1	0.98	0.97	0.95

To calculate the LLD for a temperature other than 25°C, multiply the LLD @ 25°C (shown in the performance package table) by the LLD multiplier for the selected temperature.



Warranty Five-year limited warranty. Complete warranty terms located at: <u>www.acuitybrands.com/CustomerResources/Terms_and_conditions.aspx</u> Actual performance may differ as a result of end-user environment and application. All values are design or typical values, measured under laboratory conditions at 25 °C. Specifications subject to change without notice.

Please contact your sales representative for the latest product information.