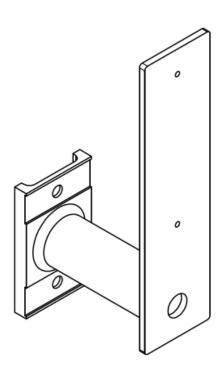
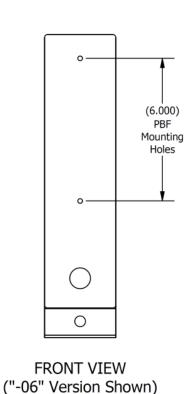
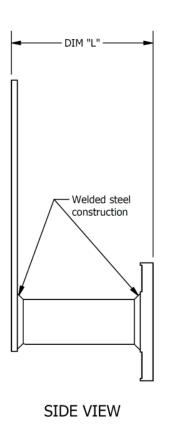
PBFE - Push Button Frame Extender (PBFE)

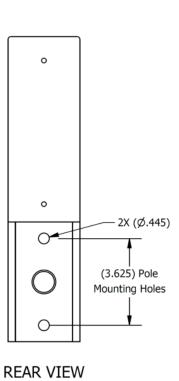
The Push Button Frame Extender (PBFE) is intended to mount a Polara Push Button Frame (PBF) 6" or 12" away from the traffic pole, in order to position the Push Button closer to the start of the crosswalk. Push Button wires are routed inside of the tube to protect them against vandalism. Extender can be bolted or banded to the traffic pole.

Body Material: Galvanized Steel









ORTHO VIEW

PBFE-06 6" Extension PBFE-12 12" Extension

Product Ordering Information

1) Applicable sections only of referenced standards.

2) All specifications subject to change without notice.