

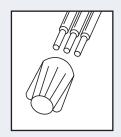
Filled Connectors for Outdoor/Electrical Use

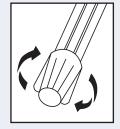


INSTALLATION INSTRUCTIONS

IMPORTANT: Turn off power before installing or removing connector. Product to be used in accordance with local and national codes.

- 1. Strip wires 3/4" (19.1mm).
- 2. Align any frayed strands or conductors.
- 3. Pre-twisting unnecessary. Place stripped wires together with ends of insulation even.
- 4. Twist connector onto wires pushing firmly until hand-tight. Do not over torque.
- 5. Wipe sealant in and around conductors and connector opening while tightening. Do not reuse.





DryConn® Aqua/Blue

Catalog #	Selling Unit	
62310	Card of 3	
62325	Bag of 15	
62335	Bag of 50	
62340	Bag of 250	

PRODUCT SPECIFICATIONS & MEASUREMENTS

Max. Voltage: 600V max. building wire

(1000V max. signs or luminaries)

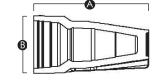
Connector Size: 1 1/4" x 13/16" Wire Type: Copper/Copper Wire Range: Min #14/Max #6 Temperature Rating: 105°C (221°F)

Silicone Sealant Temperature: -45°F to 400°F

UL Designation: LWP*

Measurements (Inches):

A - 1.64 B - 0.82 C - 0.63





U.S. Pat. 5,771,578 and additional Patents Pending apply. All other trademarks, U.S. and Foreign Patents apply. All Rights Reserved.



 UL 486D listed as a sealed wire connector system. For use in damp, wet, raintight, direct bury, and submersible locations. Not to be used in continuous submersion applications.

Selected 600V Wire Combinations
For use with solid and/or stranded combinations.

2 #8	1 #10 w/3-5 #14	3 #10 w/1-2 #18
2-3 #10	2 #10 w/1-2 #12	4 #12 w/1 #14
3-5 #12	2 #10 w/1-3 #14	1 #10 w/2-3 #12
3 #10 w/1 #14		

Contact factory for a complete list of wire combinations at 800.633.0232.

