

Features and Benefits

OptiTip® MT preterminated cabling solution Up to 50 percent faster per system deployment

Factory-tested

Quick, reliable installation

Flexibility for various network designs Indoor and outdoor application

OptiTip MT Connector

Compatible with FlexNAP™ System, MDU terminals, FDT stubbed terminals

Robust design keeps connector intact during instal-

Integral pulling eye/connector cap designed for 100 lb maximum pulling tension

Standards

Design and Test Criteria Telcordia GR-3152 RUS

The OptiTip® assembly is designed for use in outside plant fiber access networks with FlexNAP and OptiSheath® MDU and Fiber Distribution terminals. This innovative cable assembly solution provides enhanced design flexibility, increased deployment speed and reduced installation cost.

The OptiTip® connector is the key enabler for quick connect of up to 12 fibers at a time. The connector is based on the field proven MTP® connector technology encapsulated in a hardened package suitable for use in any environment. A male (pinned) version and a female (non pinned) version are easily joined to make a watertight terminal or in-line connection. Factory installation and testing ensures reliable, low optical loss on all fibers.

OptiTip assemblies are available with SST-Drop™ Outdoor Cable or FREEDM® Flat Drop Indoor/Outdoor LSZH cable which allows for easy migration of indoor and outdoor applications. The OptiTip Asembly is available with either pinned or non-pinned OptiTip MT Connectors to match your network needs.







Specifications

| OptiTip® MT Connectors | | |
|-------------------------|--|--|
| Operation | -40 °C to 70 °C (-40° to +158°F) | |
| Length | 3.47-in female, tip to end of boot (4.07-in with dust cap installed) 3.29-in male, tip to end of boot (4.23-in with dust cap installed) 3.29-in male, tip to end of boot (4.23-in with dust cap installed) | |
| Maximum Outer Diameter | 0.7 in minimum recommended duct size is 1.25-in | |
| Mateability | Pinned alignment, male-to-female connector or female connector to male adapter | |
| Qualification | EIA/TIA 568-B.3,GR-3152, IP 69K and IP 68 | |
| Reflectance | Single-mode OS2: ≤ -65 dB | |
| Tensile Strength | 100 lb when factory installed on SST-Drop™ or FREEDM® Flat-Drop Cable | |
| Insertion Loss, Maximum | 0.65 dB maximum per fiber | |
| Insertion Loss | 0.35 dB typical | |

^{*} Full specifications for environmental hardiness are available upon request: Gen. Spec doc. PGS115(108)

| LC, SC and ST [®] Compatible Connectors | | |
|--|---|--|
| Operation | -40 °C to 70 °C (-40° to +158°F) | |
| Intermateability | TIA/EIA-568-B.3, FOCIS - TIA/EIA-604-10 (LC), TIA/EIA-604-3 (SC), TIA/EIA-604-2 (ST Compatible) | |
| Qualification | EIA/TIA 568-B.3 | |
| Reflectance | Single-mode OS2: ≤ -55 dB | |
| Tensile Strength | 0.5 dB maximum per fiber, 0.2 dB typical | |
| Insertion Loss, Maximum | ≤ 0.2 dB dB change, 15 lb FOTP-6 | |

| SST-Drop™ Outdoor Cable | | |
|-------------------------|-------------------------------------|--|
| Installation | -22 °F to 158 °F | |
| Operation | -40 °F to 158 °F (-40° to +70°C) | |
| Qualification | GR-20, EIA/TIA 568-B.3, RDUP listed | |
| Weight | 20 lb,1,000 ft (30 kg/km) | |
| Outside Diameter | 0.32 in | |
| Tensile Strength | 300 lb (1350 N) | |
| Compressive Loading | 125 lb/in (220 N/cm) | |

^{*} Full specifications for environmental hardiness are available upon request: Gen. Spec doc. PGS115(108)





| SST-Drop™ Outdoor Cable | | |
|-------------------------|---------------------------|--|
| Insertion Loss, Maximum | 0.65 dB maximum per fiber | |
| Insertion Loss | 0.35 dB typical | |

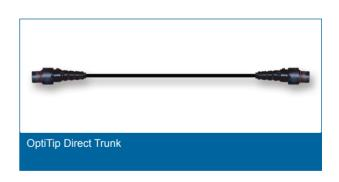
^{*} Full specifications for environmental hardiness are available upon request: Gen. Spec doc. PGS115(108)

| FREEDM [®] LSZH™ Flat-Drop Indoor/Outdoor Cable | | |
|--|-------------------------------------|--|
| Installation | -22 °F to 158 °F | |
| Operation | -40 °F to 158 °F (-40° to +70°C) | |
| Qualification | GR-20, EIA/TIA 568-B.3, RDUP listed | |
| Weight | 20 lb,1,000 ft (30 kg/km) | |
| Outside Diameter | 0.32 in | |
| Tensile Strength | 300 lb (1350 N) | |
| Compressive Loading | 125 lb/in (220 N/cm) | |
| Insertion Loss, Maximum | 0.65 dB maximum per fiber | |
| Insertion Loss | 0.35 dB typical | |

^{*} Full specifications for environmental hardiness are available upon request: Gen. Spec doc. PGS115(108)

OptiTip® Direct Trunks

The OptiTip® Direct Trunk is an outdoor or indoor/out-door cable factory terminated with a female OptiTip MT Connector. Each connector is protected with a sealed dust cap that has an integral pulling eye.



OptiTip® Extender Trunks


The OptiTip® Extender Trunk is an outdoor or indoor/outdoor cable factory terminated with a female OptiTip MT Connector on one end and a male OptiTip Connector on the other end. Each connector is protected with a sealed dust cap. The female dust cap has an integral pulling eye.



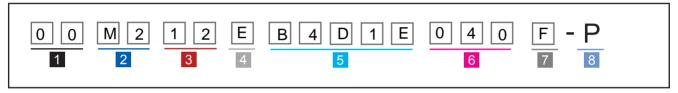


OptiTip® Harness Assembly

The OptiTip® Harness Assembly is an outdoor or indoor/ outdoor cable factory terminated with a male OptiTip MT Connector on one end and a furcation and breakout to LC, SC or ST[®] Compatible single-fiber connectors, or an MTP® Multifiber Connector, on the other end. Single-fiber connectors are terminated on 24 in long, 2.0 mm jacketed furcation legs. The MTP Connector is terminated on a 24 in long, 2.9 mm round furcation leg.



Ordering Information



1 Select connector type 1.

00 = Stub end

M1 = OptiTip®, non-pinned, single-mode

M2 = OptiTip, pinned, single-mode

2 Select connector type 2.

M1 = OptiTip, non-pinned, single-mode

M2 = OptiTip, pinned, single-mode

02 = LC UPC single-mode

44 = SC APC single-mode

58 = SC UPC single-mode

90 = MTP single-mode

3 Select fiber count.

02 = 2 fibers

04 = 4 fibers

06 = 6 fibers

08 = 8 fibers

12 = 12 fibers

Select fiber type.

E = Single-mode

Select cable type.

B4D1E = SST-Drop Dielectric Cable

B1D1E = SST-Drop Toneable Cable

(Single-mode only)

BZD1X = FREEDM LSZH

Flat Drop Cable

6 Select length. See Below

050 = 50 ft

100 = 100 ft

A00 = 1000 ft

See Notes 1 and 2.

Select unit of measure.

F = Feet

M = Meters

Defines packaging.

P = Individual packaging

1) Minimum length is 10 ft (3 m). All other lengths must be ordered in 10 or 25 ft increments or 5 m.

2) For lengths greater than 1000 ft/m, contact Customer Care.

3) M2M2 is not a valid configuration.

Corning Optical Communications LLC • 4200 Corning Place • Charlotte, NC • 28216 • USA 800-743-2675 • FAX: 828-325-5060 • International: +1-828-901-5000 • www.corning.com/opcomm

A complete listing of the trademarks of Corning Optical Communications is available at www.corning.com/opcomm/trademarks. All other trademarks are the properties of their respective owners. Corning Optical Communications is ISO 9001 certified. © 2020 Corning Optical Communications. All rights reserved.

